## **Player Re-Registration Online Process Instruction**

Note: for players not previously registered you'll need to complete the online registration form here: <a href="https://weekleyroversfc.org/registration">https://weekleyroversfc.org/registration</a> which needs a secret code to access (your team manager can provide this code).

 Check the Inbox of the parent/guardian e-mail account registered with the player. You should of received an e-mail from "Weekley Rovers FC <u>wrwebmaster@weekleyroversfc.org</u>" that looks something like this:

## WRFC PLAYER REGISTRATION ACCESS

Hi Paul,

Player registration for all Weekley Rovers FC teams is now online through our club website so to re-register for the 2023-24 season you'll need to login to the site and verify the player registration details.

To get access to your player registration information you'll first need to set a password for your account. The following link, specific to you, will take you to a page to do this:

Your set password link : <a href="https://weekleyroversfc.org/club-sign-in/?">https://weekleyroversfc.org/club-sign-in/?</a>
<a href="mailto:action=rp&key=ZVc2]zsxmeGWd5Jbtj5m&login=FAN-99999999">https://weekleyroversfc.org/club-sign-in/?</a>
<a href="mailto:action=rp&key=ZVc2]zsxmeGWd5Jbtj5m&login=FAN-999999999">https://weekleyroversfc.org/club-sign-in/?</a>

NOTE: The link provided will expire after 24 hours after which you will need to request a new one if not used in time

After you've set your password you'll be logged straight into your profile but should you need to access it again later you can do so by clicking here; WRFC Member Login; and signing-in using your e-mail address and the password you have set.[metadata element="date,author,comments,sticky,views"]

Please note that accounts will be locked out for a period once the registration deadline has passed to provide time for the club to process any changes / update FA registration information as needed.

Should you have difficulties accessing your profile or your link expires before you are able to use it then, in the first instance, please e-mail the club's technical support at <a href="mailto:wrwebmaster@weekleyroversfc.org">wrwebmaster@weekleyroversfc.org</a>

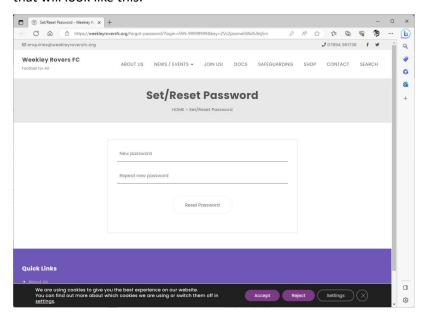
In the unlikely event you do not receive a reply from technical support within 3 working days then please contact the club secretary (see <u>club</u> <u>website</u> for contact info).

We hope you find the new registration system an improvement on the former paper based one.

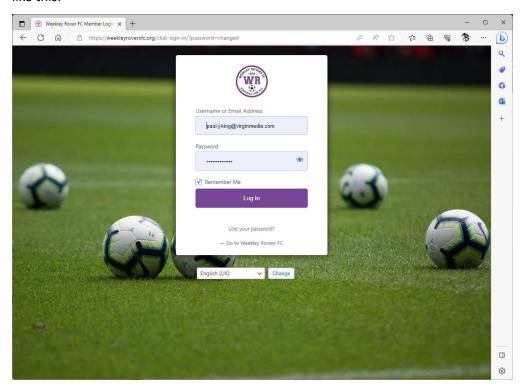
Yours sincerely,

Weekley Rovers FC

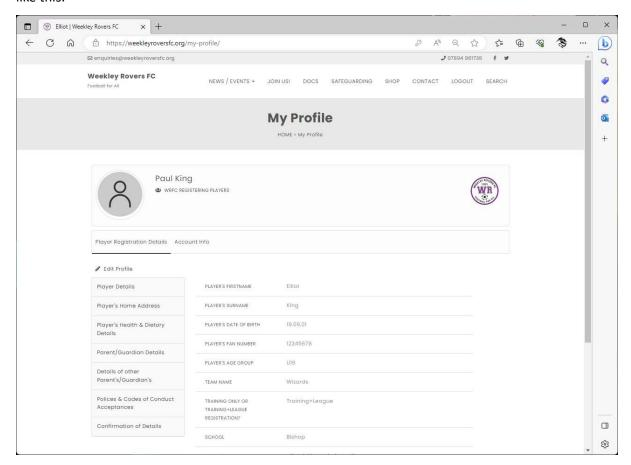
2. As instructed in the e-mail click on the set password link to open up a page in a web browser that will look like this:



- 3. Click Accept at the bottom of the window to accept the Weekley Rovers FC website cookies usage (these are needed for the site to correctly operate).
- 4. Next enter a password that you would like to use with your account where it says "New Password" and enter the same password on the below line to confirm
- 5. Press the Reset Password button
- 6. After a short time the web page should change and the Club Sign-in page appear. This looks like this:



- 7. In the Username or Email Address box enter either:
  - a. the same email address from step 1 (that the set password mail was sent to)
     or
  - b. the FAN number of the player being re-registered but with FAN- added in front e,g, FAN-12345678
- 8. In the Password box enter the password you just set on the previous web page.
- 9. The web page will once again, after a short while, change and load up a new page with the Player's Profile containing all the current details on record for them. This will look something like this:



10. On the lefthand side the grey boxes are the different sections containing the relevant information currently held.

You will need to go through each of these sections and check that all the information is:

a. Complete

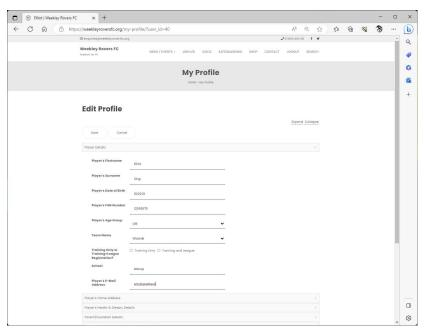
and

b. Correct

You will find the Policies & Codes of Conduct section is blank. This is because at the end of each season the club resets these since each year you need to reaffirm the commitments to adhere to the relevant rules, policies, codes of conduct, etc. for which you'll need to edit your profile.

11. As a next step, including if you also need to update some of the data click on "Edit Profile" just above the lefthand grey section boxes.

The page will reload and look very similar to before but the registration data currently held will now appears under a grey bar labelled for the expanded section like this:

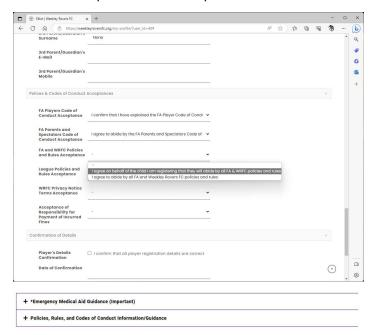


12. By default the "Player's Details" section will be open/expanded and the other sections collapsed.

If you don't need to modify any of the Player's details then either click on any of the other grey section bars or click on the "Collapse" option in the top right.

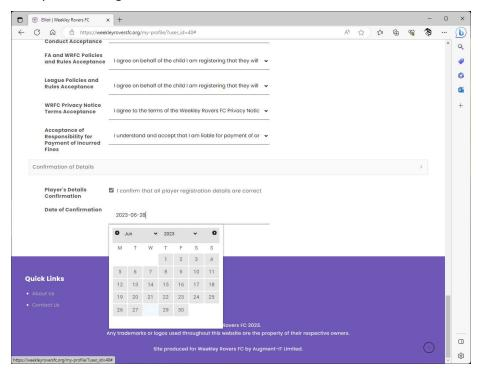
To expand all sections at once click on the Expand option

13. Update and add any missing information making sure to go through the Policies and Code of Conduct Acceptances drop own menus and selecting the relevant option (some additional info has been provided in the expandable sections at the bottom of the page):

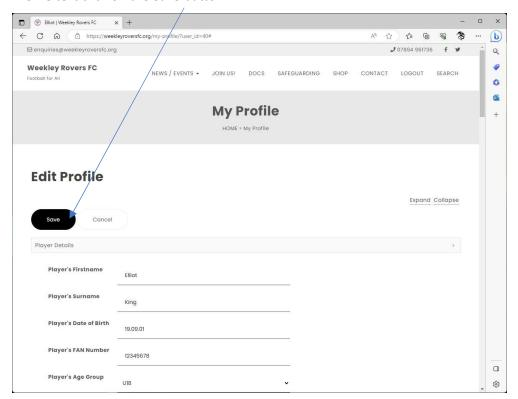


## 13 Cont'd...

As a last step, once you are happy all the information is correct and you have accepted the polices/codes of conduct then you must complete the last section to verify this and mark the date you are doing so:



14. Finally, scroll backup to the top of the web page (titled My Profile) and under the bold **Edit Profile** text click on the Save button:



We will do an export of all registration data in a week or so's time and then use that to register the player on the FA system.

Regards,

Your Weekley Rovers FC Techie